10.5KG STACK DRYER/DRYER

 (\cdot)



0

.

MLE27 AND MLG27



0

LARGE CAPACITY

- Two large 10.5kg capacity dryers allows for large loads to be dried effectively
- Stack configuration allows for two dryers in the floor space of just one to get the most out of your laundry



CONTROLS TO MEET YOUR NEEDS

- Simple one touch cycle selection for easy of operation
- "PD" Coin or Card activated machines come stand with M-Series technology to allows owners to optimize earnings with mulitple pricing options



FRONT-ACCESS PANEL

- Streamlines self-service by providing fast entry to internal component
- Minimizes downtime to help keep the machine running



BUILT TO LAST

- Four-roller suspension with permanently lubircating bearings
- Heavy-duty steel cabinet
- Blower guard reduces service calls, helping to keep machines running at optimal turns



TURBOVENT® SYSTEM

- A high-speed blower wheel optimizes performance in long vents
- High airflow helps reduce drying times for a wide variety of loads
- Helps to increase efficiency and number of cycles over the life of the machine

Stack Dryer/Dryer			
Payment Configuration	Electric	Gas	
Non-Coin	MLE27PN	MLG27PN	
Coin Drop or Card Reader Ready	MLE27PD	MLG27PD	



DEPENDABLE

LAUNDRY SOLUTIONS



See maytagcommerciallaundry.com for warranty details.



COIN DROP OR CARD READER READY

MLE27PD (pictured) Also available in gas



NON-COIN MLE27PN (pictured) Also available in gas



10.5KG STACK DRYER/DRYER

0

0



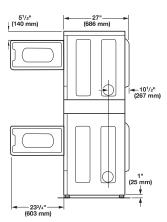
0

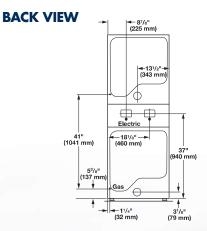
0

MLE27 AND MLG27

SIDE VIEW

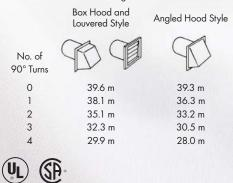
0





Maximum Exhaust Duct Length Per Number of Turns

Rigid Metal Vent



*Use 4" (100 mm) diameter rigid aluminum or galvanized steel duct. Never use plastic, non-metal or combustible duct. See specific instructions for proper installation. Because of continuous product improvement, Maytag reserves the right to change specifications without notice.

DEPENDABLE

LAUNDRY SOLUTIONS

Printed on Recycled Paper.

COIN DROP / CARD READY	MLE27PD	MLG27PD
NON-COIN Fuel Type	MLE27PN Electric	MLG27PN Ggs
CAPACITY	Lietint	003
Cylinder Volume — liters	209.5	209.5
Drum Capacity	10.5kg	10.5kg
DIMENSIONS	10.0Kg	10.0Kg
Width — mm	686	686
Depth — mm	737	737
Height — mm	1,950	1,950
Door Opening — mm	514	514
Exhaust Duct Diameter — in. (mm)	4 (100)*	4 (100)*
CRATED DIMENSIONS		
Crated Width — mm	730	730
Crated Depth — mm	848	848
Crated Height — mm	2,008	2,008
APPROXIMATE WEIGHT		
Uncrated — kg	123.4	123.4
Crated — kg	133.4	133.4
Voltage	220-240V - 50Hz	220-240V - 50Hz
Breaker/Fuse — amps	50	10
Airflow — CFM (CMM)	230 (6.5)	215 (6.1)
Electric Heating Element (watts)	4,600	N/A
Gas Rating — BTU/hr (kcal/hr)	N/A	24,000 (6,048)

FLUING & DUCTING ACCESSORIES FOR MAYTAG COMMERCIAL DRYERS



.



0

100mm THROUGH WALL KIT (STAINLESS STEEL)

Part Number: DVS1SS



•

GRAVITY VENT - MARINE GRADE STAINLESS STEEL 100mm

Part Number: GVSS100



RIGID GALV DUCTING 100mm x 1200mm Part Number: PPS04430



*Not recommend for commercial use. Can only be used on Electric Dryers. Additional specialised fluing parts can be organised through our spare parts department.



DEPENDABLE LAUNDRY SOLUTIONS

D LA	EPENDABLE UNDRY SOLUTIONS	MAYTAG		
Maytag Commercial Install Summary MAT20 & MAT23 Top Load Washer				
	 Standard 10AMP GPO within 1.0m to plug into ¾" hot and cold water taps within 1m Standpipe or laundry drain minimum 77cm high 	Before operation:Installation manual to be readUnit to be levelled		
	 MHN33 Front Load Washer Standard 10AMP GPO within 1.0m to plug into ¾" hot and cold water taps within 1m Standpipe or laundry drain minimum 77cm high – if supplied on plinth, laundry drain to be 102cm high 	 Before operation: Installation manual to be read Shipping bolts to be removed Power cord to be pulled through Unit to be levelled 		
	 MDE20 or MDE28 <u>ELECTRIC</u> Dryer. No power cord supplied - requires hardwiring into a dedicated 1 phase 25AMP circuit by your electrician. Requires fluing to external air using single skin 100mm rigid galv² 	*Natural gas as standard - LPG Conversion Kits available. Before operation: Installation manual to be read Unit to be levelled		
	 MDG20 or MDG28 <u>GAS</u> Dryer. Standard 10AMP GPO within 1.0m to plug into Licensed gas plumber required to connect to gas and fluing on site Requires fluing to external air using single skin 100mm rigid galv² 	 *Natural gas as standard - LPG Conversion Kits available. Before operation: Installation manual to be read Unit to be levelled 		

-

0

0

0

Install summary is a brief guide only and does not cover all requirements.

Full installation manual is supplied with each machine as hard copy and is also available via email on request.

1 – Clearances are minimum for dryer free air requirements. Additional clearances may be required depending on fluing and supply requirements on site.

2 - All dryers must be flued to external air with rigid galvanised ducting. Dryers in outdoor areas require fluing to direct heat and lint away from unit. Multiple /group dryer ducting requirements as per installation manual.

Ducting available from Dependable Laundry Solutions.

ABN: 33 111 625 560 | sales@dependablelaundry.com.au | dependablelaundry.com.au

0

0

•

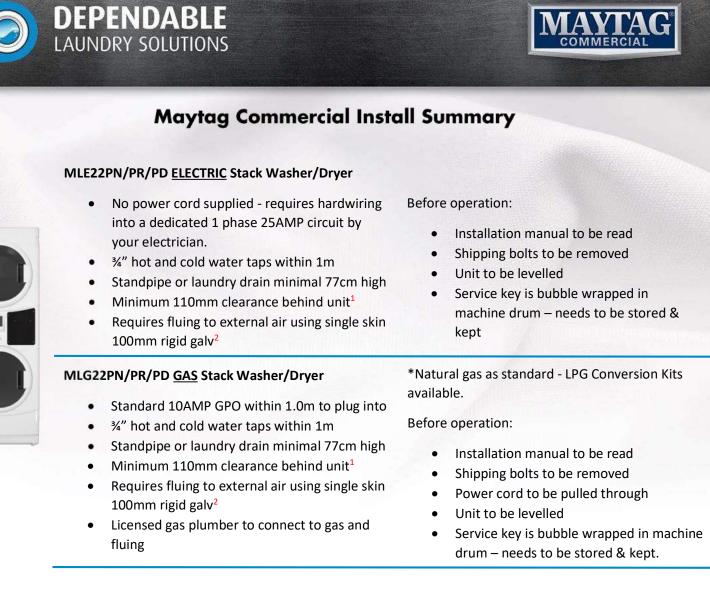
0

0

0

.

6



0

0

MLE27PN/PD ELECTRIC Stack Dryer/Dryer

- No power cord supplied requires hardwiring into a dedicated 1 phase 50AMP circuit by your electrician.
- Minimum 110mm clearance behind unit¹
- Requires 2 x fluing to external air using single skin 100mm rigid galv²

MLG27PN/PD GAS Stack Dryer/Dryer

- Standard 10AMP GPO within 1.0m to plug into
- Minimum 110mm clearance behind unit¹
- Requires 2 x fluing to external air using single skin 100mm rigid galv²
- Licensed gas plumber to connect to gas and fluing

0

.

Before operation:

- Installation manual to be read
- Unit to be levelled
- Service key is bubble wrapped in machine drum – needs to be stored & kept

*Natural gas as standard - LPG Conversion Kits available.

Before operation:

0

- Installation manual to be read
- Unit to be levelled
- Service key is bubble wrapped in machine drum – needs to be stored & kept

•

0

ABN: 33 111 625 560 | sales@dependablelaundry.com.au | dependablelaundry.com.au

0

 \bullet

 \odot

0